

Market Cues

Indian markets are likely to open negative tracking global indices and SGX Nifty.

The US stocks moved sharply lower over the course of the trading day on Friday, more than offsetting the modest gains posted in the previous session. With the steep drop on the day, the Dow fell to its lowest closing level in well over a month. The Dow plummeted by 2.1 per cent to 28,256 and the Nasdaq tumbled by 1.6 percent to 9,151.

UK stocks fell in cautious trade on Friday amid simmering fears over the coronavirus's spread from China and ahead of the U.K.'s departure from the European Union. The benchmark FTSE 100 fell by 0.4 per cent to 7,352.

On domestic front, Indian shares ended a volatile session lower on Friday to extend losses for the second day running. Caution prevailed as investors avoided making big bets ahead of the keenly awaited budget announcement on Saturday. The benchmark BSE Sensex fell by 2.4 percent to 39,736.

News Analysis

Cochin Shipyard acquires 100% stake in two dry docks of West Bengal

Detailed analysis on Pg2

Investor's Ready Reckoner

(Key Domestic & Global Indicators

Stock Watch: Latest investment recommendations on 150+ stocks

Refer Pg5 onwards

Top Picks

Company	Sector	Rating	CMP (₹)	Target (₹)	Upside (%)
Hawkins Cooker	Others	Buy	4,247	4,732	11.4
Larsen & Toubro	Others	Buy	1,287	1,689	31.2
KEI Industries	Miscellaneous	Buy	545	658	20.7
Ultratech Cement	Financials	Виу	4,274	5,373	25.7

More Top Picks on Pg4

Domestic Indices	Chg (%)	(Pts)	(Close)
BSE Sensex	-2.4	-988	39,736
Nifty	-3.1	-374	11,662
Mid Cap	-2.2	-342	15,120
Small Cap	-2.2	-323	14,345
Bankex	-3.2	-1128	34,161

Global Indices	Chg (%)	(Pts)	(Close)
Dow Jones	-2.1	-603	28,256
Nasdaq	-1.6	-148	9,151
FTSE	-0.4	-29	7,352
Nikkei	1.0	227	23,205
Hang Seng	(0.5)	(136)	26,312
Shanghai Com	(2.8)	(84)	2,976

Advances / Declines	BSE	NSE
Advances	589	367
Declines	1,750	1,424
Unchanged	122	83

Volumes (₹ Cr)	
BSE	2,205
NSE	37,811

Net Inflows (₹ Cr)	Net	Mtd	Ytd
FII	-786	14,911	14,911
*MFs	755	1,352	1,352

Top Gainers	Price (₹)	Chg (%)
IDBI	37	10.0
PGHH	11919	8.9
JISLJALEQS	8	4.9
AEGISLOG	216	4.8
BSOFT	83	4.4

Top Losers	Price (₹)	Chg (%)
MFSL	442	-12.8
DLF	229	-12.1
ICICIPRULI	455	-10.9
VINATIORGA	1989	-10.5
NMDC	105	-10.1
As on Feb 01, 2020		





News Analysis

Cochin Shipyard acquires 100% stake in two dry docks of West Bengal

Cochin Shipyard Limited (CSL) has taken 100 per cent stake in an SPV which it formed along with Hooghly Dock and Port Engineers Limited for modernisation and renovation of the two dry docks on western bank of the Hooghly river, an official said. The special purpose vehicle, Hooghly Cochin Shipyard Ltd (HCSL), was set up to bring new investors to revive the two ailing dry docks in Nazirguni and Salkia, both in West Bengal's Howrah district. The docks were under Hooghly Dock and Port Engineers. CSL held 74 per cent stake in the SPV while HDPE has 26 per cent share.

"We have acquired 26 per cent stake in the SPV from HDPE. Now, we hold 100 per cent stake in Hooghly Cochin Shipyard," CSL chairman and managing director Madhu S Nair said. With this acquisition of shares, HCSL has become a whollyowned subsidiary of CSL with a paid-up share capital of Rs 22 crore, he said. The city-based shipmaker will be closed down and all the employees of it have been offered a "golden handshake" scheme, another official said. CSL has acquired 57, 20,000 equity shares of Hooghly Cochin Shipyard Limited (HCSL) at a total consideration of Rs 5.06 crore, Nair said.

Economic and Political News

- Govt estimate of revenue from telecom up two-folds to Rs 1.33 trn for FY21
- Indian economy faced abrupt slowdown in 2019 but, it's not in recession: IMF
- New tax slabs proposed in Budget to benefit taxpayers: CBDT chairman

Corporate News

- Hero MotoCorp total sales in January decline 13.9% to 501,622 units
- Embassy to merge some of its properties with Indiabulls Real Estate
- Cochin Shipyard acquires 100% stake in two dry docks of West Bengal
- Amazon, Flipkart may reach out to govt for clarification on 1% TDS levy









Top Picks

Company	Market Cap (₹ Cr)	CMP (₹)	Target (₹)	Upside (%)	Rationale
Safari Industries	1,408	630	1,000	58.7	Third largest brand play in luggage segment Increased product offerings and improving distribution network is leading to strong growth in business. Likely to post robust growth for next 3-4 years
KEI Industries	4,879	545	658	20.7	High order book execution in EPC segment, rising B2C sales and higher exports to boost the revenues and profitability
Hawkins Cooker	2,247	4,247	4,732	11.4	We forecast HCL to report healthy top-line CAGR of ~14% to `976cr over FY19-22E on the back of government initiatives, new product launches, strong brand name and wide distribution network. On the bottom-line front, we estimate ~23% CAGR to `100cr due to strong revenue and operating margin improvement
RBL Bank	15,373	302	410	35.6	We believe advance to grow at a healthy CAGR of 35% over FY18-20E. Below peers level ROA (1.2% FY18) to expand led by margin expansion and lower credit cost.
Larsen & Toubro	1,80,697	1,287	1,689	31.2	The company has a strong order backlog of ~₹ 3lakh cr. and a very strong pipeline of ₹9 lakh cr. for FY2020. We are positive on the prospects of the Company given the Government's thrust on Infrastructure with over 100lakh cr. of investments lined up over the next 5 years. Reduction in tax rate for domestic companies to 22% from 30% will improve profitability for the company.
Ultratech Cement	1,23,356	4,274	5,373	25.7	Post merger of Century textile's cement division of 13.4mn TPA from H2FY20 company will have ~110mn TPA of capacity with a dominant position in West and central India. We are positive on the long term prospects of the Company given ramp up from acquired capacities and pricing discipline in the industry. Reduction in tax rate for domestic companies to 22% from 30% will improve profitability for the company.
GMM Pfaudler	3,590	2,456	2,864	16.6	Post the GMM Pfaudler (CMP INR 2542.5) Q3FY20 numbers we are introducing our FY22 EPS estimate of INR 114.5. We raise our target price to INR 2864 (25xFY22E EPS estimate)
Amber Enterprise	4,561	1,450	1,830	26.2	Market leader in the room air conditioner (RAC) outsourced manufacturing space in. It is a one-stop solutions provider for the major brands in the RAC industry and currently serves eight out of the 10 top RAC brands in India







Fundamental Call

Company	Market Cap (₹ Cr)	CMP (₹)	Target (₹)	Upside (%)	Rationale
CCL Products	2,896	218	360	65.4	CCL is likely to maintain the strong growth trajectory over FY18-20 backed by capacity expansion and new geographical foray
LT Finance Holding	22,013	110	150	36.6	L&T Fin's new management is on track to achieve ROE of 18% by 2020 and recent capital infusion of `3000cr would support advance growth.
Aditya Birla Capital	22,045	95	118	23.8	We expect financialisation of savings and increasing penetration in Insurance & Mutual fund would ensure steady growth.
Bata India	23,108	1,798	NA	NA	BIL is the largest footwear retailer in India, offering footwear, accessories and bags across brands. We expect BIL to report net PAT CAGR of ~16% to ~`3115cr over FY2018-20E mainly due to new product launches, higher number of stores addition and focus on women's high growth segment and margin improvement
Shriram Transport Finance	22,393	987	1,410	42.9	SHTF is in the sweet spot with benefits from stronger CV volumes, NIMs unaffected by rising bond yields on the back of stronger pricing power and an enhancing ROE by 750bps over FY18-20E, supported by decline in credit cost.
Inox Wind	847	38	NA	NA	We expect Inox Wind to report exponential growth in top-line and bottom-line over FY19-20E. The growth would be led by changing renewable energy industry dynamics in favor of wind energy segment viz. changes in auction regime from Feed-In-Tariff (FIT) to reverse auction regime and Government's guidance for 10GW auction in FY19 and FY20 each.
Jindal Steel & Power Limited	17,075	167	NA	NA	We expect JSPL's top line to grow at 27% CAGR over FY19-FY20 on the back of strong steel demand and capacity addition. On the bottom line front, we expect JSPL to turn in to profit by FY19 on back of strong operating margin improvement.
ICICI Bank	3,26,410	505	590	16.9	Well capitalized with CAR of 18.1% which gives sufficient room to grow asset base. Faster resolution of NPA would reduce provision cost, which would help to report better ROE.









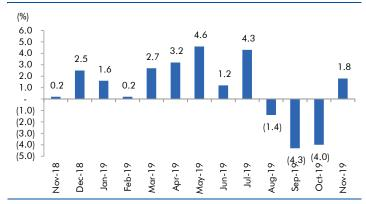
Macro watch

Exhibit 1: Quarterly GDP trends



Source: CSO, Angel Research

Exhibit 2: IIP trends



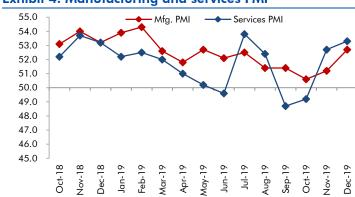
Source: MOSPI, Angel Research

Exhibit 3: Monthly CPI inflation trends



Source: MOSPI, Angel Research

Exhibit 4: Manufacturing and services PMI



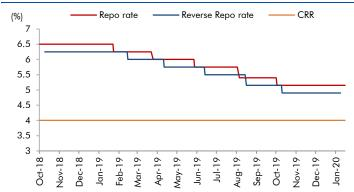
Source: Market, Angel Research; Note: Level above 50 indicates expansion

Exhibit 5: Exports and imports growth trends



Source: Bloomberg, Angel Research As of 16 January, 2020

Exhibit 6: Key policy rates

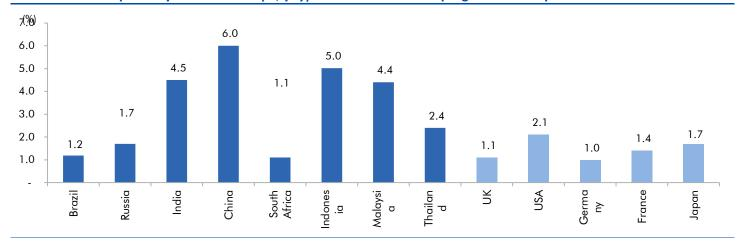


Source: RBI, Angel Research



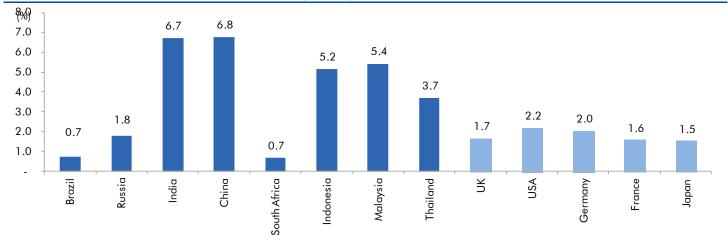
Global watch

Exhibit 1: Latest quarterly GDP Growth (%, yoy) across select developing and developed countries



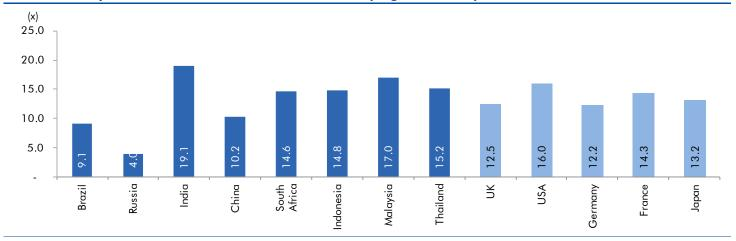
Source: Bloomberg, Angel Research

Exhibit 2: 2017 GDP Growth projection by IMF (%, yoy) across select developing and developed countries



Source: IMF, Angel Research

Exhibit 3: One year forward P-E ratio across select developing and developed countries



Source: IMF, Angel Research As of 16 Jan, 2020



Exhibit 4: Relative performance of indices across globe

				Returns (9	%)
Country	Name of index	Closing price	1M	3M	1YR
Brazil	Bovespa	117632	5.1	12.6	25.1
Russia	Micex	3130	4.1	15.3	27.9
India	Nifty	12301	2.1	7.6	13.0
China	Shanghai Composite	3086	3.4	3.2	20.1
South Africa	Top 40	51725	1.2	1.3	8.2
Mexico	Mexbol	44773	0.9	3.5	2.7
Indonesia	LQ45	1028	2.7	7.2	0.9
Malaysia	KLCI	1576	0.4	0.6	-6.1
Thailand	SET 50	1067	1.7	-1.7	1.1
USA	Dow Jones	28939	2.5	7.1	20.3
UK	FTSE	7622	1.4	5.7	10.5
Japan	Nikkei	23906	-0.2	7.7	17.2
Germany	DAX	13456	0.4	6.5	23.6
France	CAC	6040	0.8	5.9	26.2

Source: Bloomberg, Angel Research As of 16 January, 2020

Exhibit 7: Historical Angel Top Picks/Fundamental Calls

Date Added	Top Picks/Fundamental	Stocks	Reco Price	Target/Revised Price	Current Status
30-10-2019	Top Picks	Ultratech Cement	4,481	5,373	Open
29-10-2019	Top Picks	Larsen Toubro	1,365	1,689	Open
28-01-2020	Top Picks	Hawkins Cooker	4,332	4,732	Open
13-01-2020	Top Picks	Hawkins Cooker	3,591	4,353	Open
06-06-2019	Fundamental	Inox Wind	55		Hold
10-08-2018	Top Picks	Inox Wind	107	127	Open
08-11-2019	Top Picks	TTK Prestige	6075		Closed(08/11/2019)
30-11-2018	Top Picks	TTK Prestige	7,206	8,200	Open
09-08-2018	Top Picks	TTK Prestige	6,206	7,500	Open
07-10-2019	Fundamental	Aurobindo Pharma	460		Closed(07/10/2019)
26-09-2019	Fundamental	Aurobindo Pharma	610		Hold
07-09-2019	Top Picks	Aurobindo Pharma	759	870	Open
06-07-2018	Top Picks	Aurobindo Pharma	603	780	Open
31-10-2019	Top Picks	RBL Bank	312	410	Open
22-07-2019	Top Picks	RBL Bank	500	650	Open
04-04-2019	Top Picks	RBL Bank	649	775	Open
30-08-2018	Top Picks	RBL Bank	626	690	Open
06-07-2018	Top Picks	RBL Bank	565	670	Open
02-12-2019	Fundamental	Yes Bank	64		Closed(02/12/2019)
18-07-2019	Fundamental	Yes Bank	98		Hold
30-04-2019	Fundamental	Yes Bank	168		Hold
25-01-2019	Top Picks	Yes Bank	214	280	Open
27-07-2019	Top Picks	Yes Bank	370	435	Open
06-07-2018	Top Picks	Yes Bank	348	418	Open
05-10-2019	Fundamental	Jindal Steel & Power	94		Hold
24-05-2019	Top Picks	Jindal Steel & Power	152	250	Open
07-02-2019	Top Picks	Jindal Steel & Power	135	249	Open
15-11-2018	Top Picks	Jindal Steel & Power	175	320	Open
30-06-2018	Top Picks	Jindal Steel & Power	222	350	Open
22-01-2020	Fundamental	Shriram Transport Finance Com	1,090	1410	Hold
30-10-2019	Top Picks	Shriram Transport Finance Com	1,156	1410	Open
07-08-2019	Top Picks	Shriram Transport Finance Com	1,000	1385	Open
25-05-2019	Top Picks	Shriram Transport Finance Com	1,106	1470	Open
20-06-2018	Top Picks	Shriram Transport Finance Com	1,466	1,764	Open
		•	,	·	



Exhibit 8: Historical Angel Top Picks/Fundamental Calls

Date Added	Top Picks/Fundamental	Stocks	Reco Price	Target/Revised Price	Current Status
03-09-2019	Fundamental	Bata India	1,538	1,865	Hold
03-08-2019	Top Picks	Bata India	1,310	1,525	Open
13-02-2019	Top Picks	Bata India	1,189	1,479	Open
03-11-2018	Top Picks	Bata India	1,008	1,243	Open
30-07-2018	Top Picks	Bata India	918	1,007	Open
23-07-2018	Top Picks	Bata India	842	955	Open
01-07-2018	Top Picks	Bata India	862	948	Open
18-06-2018	Top Picks	Bata India	779	896	Open
31-01-2020	Top Picks	Amber Enterprises	1,540	1,830	Open
09-01-2020	Fundamental	Amber Enterprises	1,209		Hold
25-09-2019	Top Picks	Amber Enterprises	901	1100	Open
16-02-2019	Top Picks	Amber Enterprises	637	910	Open
08-08-2018	Top Picks	Amber Enterprises	939	1135	Open
14-06-2018	Top Picks	Amber Enterprises	1,026	1,230	Open
07-11-2019	Top Picks	M&M	580		Closed(07/11/2019)
09-08-2019	Top Picks	M&M	550	724	Open
15-02-2019	Top Picks	M&M	626	850	Open
07-06-2018	Top Picks	M&M	918	1050	Open
04-05-2018	Top Picks	M&M	860	990	Open
22-01-2020	Fundamental	HDFC Bank	1244		Closed(22/01/2020)
20-01-2020	Fundamental	HDFC Bank	1278	1390	Hold
23-10-2019	Top Picks	HDFC Bank	1241	1390	Open
23-07-2019	Top Picks	HDFC Bank	2264	2620	Open
22-01-2019	Top Picks	HDFC Bank	2145	2500	Open
24-07-2018	Top Picks	HDFC Bank	2158	2350	Open
02-05-2018	Top Picks	HDFC Bank	1944	2315	Open
04-05-2018	Top Picks	Matrimony.com Ltd	573	1016	Closed(17/08/2018)
20-04-2018	Top Picks	Matrimony.com Ltd	781	984	Open
31-01-2020	Top Picks	Parag Milk Foods Limited	138		Closed(31/01/2020)
25-10-2019	Top Picks	Parag Milk Foods Limited	149	200	Open
07-08-2019	Top Picks	Parag Milk Foods Limited	190	306	Open
12-02-2019	Top Picks	Parag Milk Foods Limited	211	359	Open
06-11-2018	Top Picks	Parag Milk Foods Limited	256	330	Open
15-05-2018	Top Picks	Parag Milk Foods Limited	310	410	Open



Exhibit 9: Historical Angel Top Picks/Fundamental Calls

Current Status	Target/Revised Price	Reco Price	Stocks	Top Picks/Fundamental	Date Added
Open	333	249	Parag Milk Foods Limited	Top Picks	16-04-2018
Open	2,864	2,528	GMM Pfaudler Limited	Top Picks	29-01-2020
Hold		1,986	GMM Pfaudler Limited	Fundamental	15-01-2020
Open	2059	1688	GMM Pfaudler Limited	Top Picks	19-11-2019
Open	1740	1520	GMM Pfaudler Limited	Top Picks	23-09-2019
Open	1570	1470	GMM Pfaudler Limited	Top Picks	11-06-2019
Open	1400	1265	GMM Pfaudler Limited	Top Picks	13-03-2019
Open	1,287	1,170	GMM Pfaudler Limited	Top Picks	27-08-2018
Open	1,200	1,024	GMM Pfaudler Limited	Top Picks	18-08-2018
Open	1,100	984	GMM Pfaudler Limited	Top Picks	07-08-2018
Open	1,020	932	GMM Pfaudler Limited	Fundamental	29-06-2018
Open	900	818	GMM Pfaudler Limited	Fundamental	14-05-2018
Open	861	712	GMM Pfaudler Limited	Fundamental	06-04-2018
Closed(06/12/2019)		75	Ashok Leyland	Fundamental	06-12-2019
Hold		70	Ashok Leyland	Fundamental	06-06-2019
Open	156	128	Ashok Leyland	Top Picks	17-08-2018
Closed (26/04/2018)	163	139	Ashok Leyland Ltd	Fundamental	07-03-2018
Closed(16/12/2019)		160	Greenply Industries	Fundamental	16-12-2019
Open	364	256	Greenply Industries	Fundamental	31-05-2018
Open	395	340	Greenply Industries	Fundamental	03-03-2018
Open	807	623	Safari Industries	Top Picks	43816
Open	1,071	974	Safari Industries	Top Picks	27-08-2018
Open	1,000	868	Safari Industries	Top Picks	14-08-2018
Open	870	788	Safari Industries	Top Picks	07-08-2018
Open	800	693	Safari Industries	Top Picks	16-07-2018
Open	750	651	Safari Industries	Top Picks	16-04-2018
Open	650	532	Safari Industries	Top Picks	21-02-2018
Closed (31/05/2018)		348	HSIL Ltd	Top Picks	31-05-2018
Open	510	433	HSIL Ltd	Top Picks	16-02-2018
Closed(04/11/2019)		2500	Elantas Beck India Ltd.	Fundamental	04-11-2019
Open	2500	2155	Elantas Beck India Ltd.	Fundamental	07-02-2018



Exhibit 10: Historical Angel Top Picks/Fundamental Calls

Current Status	Target/Revised Price	Reco Price	Stocks	Top Picks/Fundamental	Date Added
Hold	590	536	ICICI Bank	Top Picks	27-01-2020
Open	590	526	ICICI Bank	Top Picks	09-12-2019
Open	532	437	ICICI Bank	Top Picks	29-10-2019
Open	490	431	ICICI Bank	Top Picks	25-05-2019
Open	460	343	ICICI Bank	Top Picks	15-02-2019
Open	411	307	ICICI Bank	Top Picks	30-07-2018
Open	416	352	ICICI Bank	Top Picks	01-02-2018
Open	118	93	Aditya Birla Capital	Fundamental	06-09-2019
Open	118	89	Aditya Birla Capital	Top Picks	09-08-2019
Open	130	102	Aditya Birla Capital	Top Picks	04-06-2019
Open	218	167	Aditya Birla Capital	Top Picks	01-02-2018
Open	360	278	CCL Products	Fundamental	04-01-2018
Closed (29/01/2020)		1,449	Nilkamal Ltd	Fundamental	03-01-2018
Open	2178	1880	Nilkamal Ltd	Fundamental	03-01-2018
Closed (15/01/2018)	850	693	Capital First Ltd	Fundamental	01-01-2018
Closed	247	205	Shreyans Industries Ltd	Fundamental	30-12-2017
Closed (09/05/2018)	160		Prism Cement Ltd	Fundamental	09-05-2018
	131	118	Prism Cement Ltd	Fundamental	21-12-2017
Closed (17/01/2018)	114	92	Menon Bearings Limited	Fundamental	18-12-2017
Closed (09/02/2018)	244	188	Ruchira Papers Ltd.	Top Picks	14-12-2017
Closed(17/05/2018)		280	Century Plyboards India	Top Picks	17-05-2018
Open	400	317	Century Plyboards India	Top Picks	28-11-2017
Closed(18/06/2018)		85	LT Foods	Top Picks	19-12-2017
	96	74	LT Foods	Top Picks	06-11-2017
Closed (01/12/2017)	1277	1111	Endurance Technologies Ltd	Fundamental	16-10-2017
Closed (30/01/2020)		154	GIC Housing	Fundamental	30/01/2020
Hold		252	GIC Housing	Fundamental	06-06-2019
Open	655	533	GIC Housing	Top Picks	11-09-2017
Closed (28/01/2020)		29	Music Broadcast Limited	Fundamental	28-01-2020
Hold		58	Music Broadcast Limited	Fundamental	06-06-2019
Open	475	404	Music Broadcast Limited	Top Picks	10-10-2017
Open	434	368	Music Broadcast Limited	Top Picks	20-07-2017
Hold			L&T Finance Holding	Fundamental	
Open	210	171	L&T Finance Holding	Fundamental	03-05-2018
Closed (28/8/2017)	179	149	L&T Finance Holdings Ltd	Fundamental	07-07-2017

Exhibit 11: Historical Angel Top Picks/Fundamental Calls

Current Status	Target/Revised Price	Reco Price	Stocks	Top Picks/Fundamental	Date Added
Closed (1/3/2018)	564	478	Syngene International	Fundamental	06-07-2017
Closed(28/01/2020)		7,065	Maruti	Top Picks	28-01-2020
Open	7,783	5558	Maruti	Top Picks	30-07-2019
Open	8,552	6705	Maruti	Top Picks	29-10-2018
Open	10820	9315	Maruti	Top Picks	27-07-2017
Closed (12/03/2018)	100	127	Karur Vysya Bank	Top Picks	05-06-2017
Open	658	517	KEI Industries	Top Picks	21-01-2020
Hold		542	KEI Industries	Fundamental	13-11-2019
Open	556	464	KEI Industries	Top Picks	07-08-2019
Open	486	349	KEI Industries	Top Picks	12-02-2019
Open	589	481	KEI Industries	Top Picks	23-05-2018
Open	508	433	KEI Industries	Top Picks	21-05-2018
Open	486	400	KEI Industries	Top Picks	25-01-2018
Open	207	167	KEI Industries	Top Picks	04-01-2017
Closed (31/05/2018)		1978	Alkem Lab	Top Picks	31-05-2018
Open	2441	1700	Alkem Lab	Top Picks	01-12-2016
Closed (18/02/2018)	534	267	Asian Granito	Top Picks	17-10-2016
Closed (17/05/2018)		460	TV Today Network	Top Picks	17-05-2018
Open	603	297	TV Today Network	Top Picks	04-08-2016
Closed(30/01/2019)		162	DHFL	Fundamental	30-01-2019
Open	720	189	DHFL	Top Picks	05-04-2016
Closed(25/06/2018)		207	Navkar Corporation	Top Picks	25-06-2018
Open	265	207	Navkar Corporation	Top Picks	05-01-2016
Closed(09/12/2019)		813	Blue Star	Top Picks	09-12-2019
Open	867	357	Blue Star	Top Picks	08-12-2015
Closed(28/01/2020)		229	Siyaram Silk Mills	Fundamental	29-01-2020
Hold		337	Siyaram Silk Mills	Fundamental	06-06-2019
Open	851	186	Siyaram Silk Mills	Top Picks	30-10-2015

Market Outlook

February 03, 2020



Research Team Tel: 022 - 39357800 E-mail: research@angelbroking.com Website: www.angelbroking.com

DISCLAIMER:

Angel Broking Limited (hereinafter referred to as "Angel") is a registered Member of National Stock Exchange of India Limited, Bombay Stock Exchange Limited, Metropolitan Stock Exchange Limited, Multi Commodity Exchange of India Ltd and National Commodity & Derivatives Exchange Ltd It is also registered as a Depository Participant with CDSL and Portfolio Manager and Investment Adviser with SEBI. It also has registration with AMFI as a Mutual Fund Distributor. Angel Broking Limited is a registered entity with SEBI for Research Analyst in terms of SEBI (Research Analyst) Regulations, 2014 vide registration number INH000000164. Angel or its associates has not been debarred/ suspended by SEBI or any other regulatory authority for accessing /dealing in securities Market. Angel or its associates/analyst has not received any compensation / managed or co-managed public offering of securities of the company covered by Analyst during the past twelve months.

This document is solely for the personal information of the recipient, and must not be singularly used as the basis of any investment decision. Nothing in this document should be construed as investment or financial advice. Each recipient of this document should make such investigations as they deem necessary to arrive at an independent evaluation of an investment in the securities of the companies referred to in this document (including the merits and risks involved), and should consult their own advisors to determine the merits and risks of such an investment.

Reports based on technical and derivative analysis center on studying charts of a stock's price movement, outstanding positions and trading volume, as opposed to focusing on a company's fundamentals and, as such, may not match with a report on a company's fundamentals. Investors are advised to refer the Fundamental and Technical Research Reports available on our website to evaluate the contrary view, if any

The information in this document has been printed on the basis of publicly available information, internal data and other reliable sources believed to be true, but we do not represent that it is accurate or complete and it should not be relied on as such, as this document is for general guidance only. Angel Broking Limited or any of its affiliates/ group companies shall not be in any way responsible for any loss or damage that may arise to any person from any inadvertent error in the information contained in this report. Angel Broking Limited has not independently verified all the information contained within this document. Accordingly, we cannot testify, nor make any representation or warranty, express or implied, to the accuracy, contents or data contained within this document. While Angel Broking Limited endeavors to update on a reasonable basis the information discussed in this material, there may be regulatory, compliance, or other reasons that prevent us from doing so.

This document is being supplied to you solely for your information, and its contents, information or data may not be reproduced, redistributed or passed on, directly or indirectly.

Neither Angel Broking Limited, nor its directors, employees or affiliates shall be liable for any loss or damage that may arise from or in connection with the use of this information.